

5.0SMCJ10A thru 5.0SMCJ58CA

GOOD-ARK Electronics

5000W,10 - 58V Transient Voltage Suppressors

Features

- Very fast response time
- Glass passivated junction
- Moisture sensitivity: level 1, per J-STD-020
- Available in unidirectional and bidirectional
- Plastic package has underwriters Laboratory
 Flammability Classification 94V-0
- Halogen-free according to IEC 61249-2-21 definition
- 5000 W peak pulse power capability with a 10/1000 µs waveform



Applications

- SMPS
- Adapters
- Monitor

Absolute Maximum Ratings (T _A =25°C unless otherwise noted)						
Parameter	Symbol	Ratings	Unit			
Peak power dissipation with a 10/1000us waveform	P _{PPM}	5000	W			
Peak pulse current with a 10/1000us waveform	Іррм	See Next Table	А			
Power dissipation, on infinite heat sink at T _L =75°C	P _D	5	W			
Peak forward surge current, 8.3ms single half-sine wave	I _{FSM}	300	А			
Typical Thermal Resistance , Junction to Ambient	R _{eJA}	65	°C/W			
Typical Thermal Resistance , Junction to Case	Rejc	10	°C/W			
Typical Thermal Resistance , Junction to Lead	ReJL	15	°C/W			
Operating junction and storage temperature range	T _J , T _{STG}	-55 to +150	°C			



5.0SMCJ10A thru 5.0SMCJ58CA GOOD-ARK Electronics

Electrical Characteristics (TA = 25 °C unless otherwise noted)										
Part Number Pa (Uni)		Marking		Breakdown		Test	Stand	Maximum	Maximum	Maximum
	Part Number (Bi)	UNI	ВІ	Voltage VBR (Volts)		Current h (mA)	off Voltage Vwm (Volts)	reverse leakage at VWM I _D	Peak Pulse Current IppM	Clamping Voltage at
				Min	Max		(VOIIS)	(μΑ)	(A)	Vc(Volts)
5.0SMCJ10A	5.0SMCJ10CA	JDX	KDX	11.1	12.3	10.0	10	5.0	294.1	17.0
5.0SMCJ11A	5.0SMCJ11CA	JDZ	KDZ	12.2	13.5	10.0	11	5.0	274.7	18.2
5.0SMCJ12A	5.0SMCJ12CA	JEE	KEE	13.3	14.7	10.0	12	5.0	252.0	19.9
5.0SMCJ13A	5.0SMCJ13CA	JEG	KEG	14.4	15.9	10.0	13	5.0	233.0	21.5
5.0SMCJ14A	5.0SMCJ14CA	JEK	KEK	15.6	17.2	10.0	14	5.0	216.0	23.2
5.0SMCJ15A	5.0SMCJ15CA	JEM	KEM	16.7	18.5	1.0	15	5.0	205.0	24.4
5.0SMCJ16A	5.0SMCJ16CA	JEP	KEP	17.8	19.7	1.0	16	5.0	193.0	26.0
5.0SMCJ17A	5.0SMCJ17CA	JER	KER	18.9	20.9	1.0	17	5.0	181.0	27.6
5.0SMCJ18A	5.0SMCJ18CA	JET	KET	20.0	22.1	1.0	18	5.0	172.0	29.2
5.0SMCJ20A	5.0SMCJ20CA	JEV	KEV	22.2	24.5	1.0	20	5.0	155.0	32.4
5.0SMCJ22A	5.0SMCJ22CA	JEX	KEX	24.4	26.9	1.0	22	5.0	141.0	35.5
5.0SMCJ24A	5.0SMCJ24CA	JEZ	KEZ	26.7	29.5	1.0	24	5.0	129.0	38.9
5.0SMCJ26A	5.0SMCJ26CA	JFE	KFE	28.9	31.9	1.0	26	5.0	119.0	42.1
5.0SMCJ28A	5.0SMCJ28CA	JFG	KFG	31.1	34.4	1.0	28	5.0	110.0	45.4
5.0SMCJ30A	5.0SMCJ30CA	JFK	KFK	33.3	36.8	1.0	30	5.0	103.0	48.4
5.0SMCJ33A	5.0SMCJ33CA	JFM	KFM	36.7	40.6	1.0	33	5.0	93.9	53.3
5.0SMCJ36A	5.0SMCJ36CA	JFP	KFP	40.0	44.4	1.0	36	5.0	86.1	58.1
5.0SMCJ40A	5.0SMCJ40CA	JFR	KFR	44.4	49.1	1.0	40	5.0	77.6	64.5
5.0SMCJ43A	5.0SMCJ43CA	JFT	KFT	47.8	52.8	1.0	43	5.0	72.1	69.4
5.0SMCJ45A	5.0SMCJ45CA	JFV	KFV	50.0	55.3	1.0	45	5.0	68.8	72.7
5.0SMCJ48A	5.0SMCJ48CA	JFX	KFX	53.3	58.9	1.0	48	5.0	64.6	77.4
5.0SMCJ51A	5.0SMCJ51CA	JFZ	KFZ	56.7	62.7	1.0	51	5.0	60.7	82.4
5.0SMCJ54A	5.0SMCJ54CA	JGE	KGE	60.0	66.3	1.0	54	5.0	57.4	87.1
5.0SMCJ58A	5.0SMCJ58CA	JGG	KGG	64.4	71.2	1.0	58	5.0	53.5	93.6

Note:

1. The thermal resistance from junction to ambient, case or lead, mounted on P.C.B with 8×8mm copper pads



5.0SMCJ10A thru 5.0SMCJ58CA GOOD-ARK Electronics

Ratings and Characteristics Curves

(TA = 25°C unless otherwise noted)

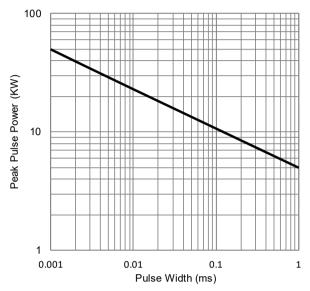


Fig.1 -Peak Pulse Power Derating Curve

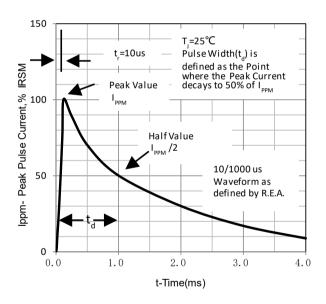


Fig.3 - Pulse Waveform

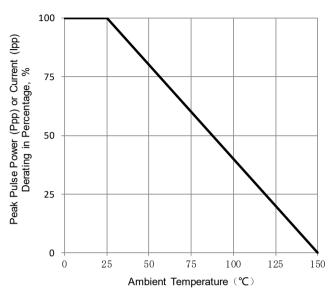


Fig.2 - Pulse Power vs Ambient Temperature

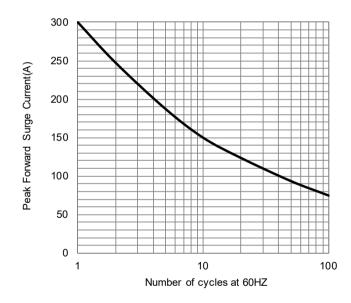


Fig.4 - Maximum Non-Repetitive Surge Current

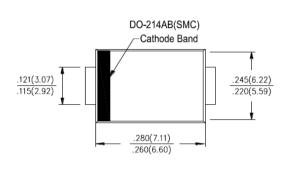
5.0SMCJ10A thru 5.0SMCJ58CA

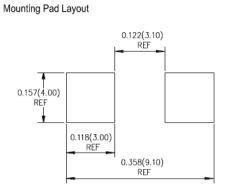
GOOD-ARK Electronics

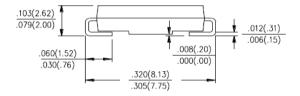
Package Outline Dimensions

in inches (millimeters)

SMC (DO-214AB)







Revision History

Document Version	Date of release	Description of changes
Rev.A	2021.06.15	Released Datasheet
Rev.B	2023.10.23	Modify document format
Rev.C	2023.12.18	Update product range



5.0SMCJ10A thru 5.0SMCJ58CA

GOOD-ARK Electronics

Disclaimers

These materials are intended as a reference to assist our customers in the selection of the Suzhou Good-Ark product best suited to the customer's application; they do not convey any license under any intellectual property rights, or any other rights, belonging to Suzhou Good-Ark Electronics Co., Ltd.or a third party.

Suzhou Good-Ark Electronics Co., Ltd. assumes no responsibility for any damage, or infringement of any third-party's rights, originating in the use of any product data, diagrams, charts, programs, algorithms, or circuit application examples contained in these materials.

All information contained in these materials, including product data, diagrams, charts, programs and algorithms represents information on products at the time of publication of these materials, and are subject to change by Suzhou Good-Ark Electronics Co., Ltd. without notice due to product improvements or other reasons. It is therefore recommended that customers contact Suzhou Good-Ark Electronics Co., Ltd. or an authorized Suzhou Good-Ark Electronics Co., Ltd. for the latest product information before purchasing a product listed herein. The information described here may contain technical inaccuracies or typographical errors. Suzhou Good-Ark Electronics Co., Ltd. assumes no responsibility for any damage, liability, or other loss rising from these inaccuracies or errors. Please also pay attention to information published by Suzhou Good-Ark Electronics Co., Ltd. by various means, including our website home page. (http://www.goodark.com)

When using any or all of the information contained in these materials, including product data, diagrams, charts, programs, and algorithms, Please be sure to evaluate all information as a total system before making a final decision on the applicability of the information and products. Suzhou Good-Ark Electronics Co., Ltd. assumes no responsibility for any damage, liability or other loss resulting from the information contained herein.

The prior written approval of Suzhou Good-Ark Electronics Co., Ltd. is necessary to reprint or reproduce in whole or in part these materials.

Please contact Suzhou Good-Ark Electronics Co., Ltd. or an authorized distributor for further details on these materials or the products contained herein.